

DAILY SPICES REPORT

22 Nov 2024

- JEERA
- DHANIYA
- TURMERIC



Kedia Stocks & Commodities Research Pvt. Ltd.





NCDEX Future Market Update

Commodity	Expiry	Open	High	Low	Close	% Change
TURMERIC	20-Dec-24	14,378.00	14,492.00	14,170.00	14,352.00	0.11
TURMERIC	17-Apr-25	15,110.00	15,390.00	15,050.00	15,228.00	-0.26
JEERA	20-Dec-24	25,250.00	25,610.00	25,050.00	25,215.00	-0.67
JEERA	20-Jan-25	25,000.00	25,220.00	24,800.00	24,855.00	-0.48
DHANIYA	20-Dec-24	7,700.00	7,928.00	7,584.00	7,856.00	2.27
DHANIYA	20-Jan-25	7,728.00	7,980.00	7,662.00	7,918.00	1.75

Spot Market Update

Commodity	Place	Price	% Chg
Jeera	उंझा	25,332.85	-0.09
Jeera	जोधपुर	25,700.00	0.39
Dhaniya	गोंडल	7,628.35	0.22
Dhaniya	कोटा	7,606.35	0.9
Turmeric (Unpolished)	निजामाबाद	13,411.85	0.93
Turmeric (Farmer Polished)	निजामाबाद	14,147.20	0.37

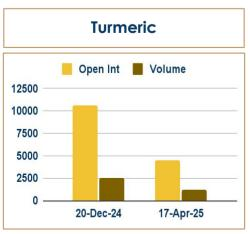
Currency Market Update

Currency	Country	Rates
USDINR	India	84.50
USDCNY	China	7.25
USDBDT	Bangladesh	120.03
USDHKD	Hongkong	7.78
USDMYR	Malaysia	4.47
USDAED	UAE	3.67
EURUSD	Europe	1.05

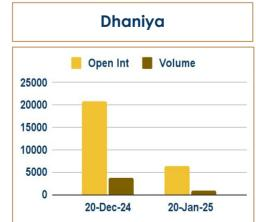
Open Interest Snapshot

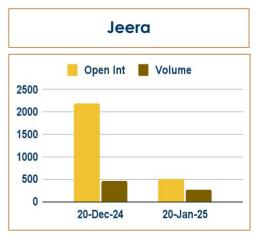
Commodity	Expiry	% Change	% Oi Change	Oi Status
TURMERIC	20-Dec-24	0.11	3.66	Fresh Buying
TURMERIC	17-Apr-25	-0.26	-0.26 1.59 Fresh So	
JEERA	20-Dec-24	-0.67	0.83	Fresh Selling
JEERA	20-Jan-25	-0.48	46.90	Fresh Selling
DHANIYA	20-Dec-24	2.27	0.39	Fresh Buying
DHANIYA	20-Jan-25	1.75	7.37	Fresh Buying

OI & Volume Chart



Disclaimer: http://bit.ly/2ziDavw





Page No. 2











Technical Snapshot



BUY JEERA DEC @ 25000 SL 24700 TGT 25400-25600. NCDEX

Spread JEERA JAN-DEC -360.00

Observations

Jeera trading range for the day is 24730-25850.

Jeera prices dropped as arrival has increased.

There is a possibility of 25 percent reduction in cumin sowing in Gujarat

Carryover stock of 20 lakh bags of cumin is estimated in the new season

In Unjha, a major spot market, the price ended at 25332.85 Rupees dropped by -0.09 percent.

Trading Levels

Commodity	Expiry	Close	R2	R1	PP	\$1	\$2
JEERA	20-Dec-24	25,215.00	25850.00	25530.00	25290.00	24970.00	24730.00
JEERA	20-Jan-25	24,855.00	25380.00	25120.00	24960.00	24700.00	24540.00

Disclaimer: http://bit.ly/2ziDavw

Page No. 3









Technical Snapshot



BUY DHANIYA DEC @ 7800 SL 7700 TGT 7900-8000. NCDEX

Spread

DHANIYA JAN-DEC

62.00

Observations

Dhaniya trading range for the day is 7446-8134.

Dhaniya prices gained as festival season demand surges.

Sowing has been delayed due to excessive soil moisture, limiting future supply.

Lower carryover stocks at production centers further tighten the market.

In Gondal, a major spot market, the price ended at 7628.35 Rupees gained by 0.22 percent.

Trading Levels

Commodity	Expiry	Close	R2	R1	PP	\$1	S2
DHANIYA	20-Dec-24	7,856.00	8134.00	7996.00	7790.00	7652.00	7446.00
DHANIYA	20-Jan-25	7,918.00	8172.00	8046.00	7854.00	7728.00	7536.00

Disclaimer: http://bit.ly/2ziDavw

Page No. 4











Technical Snapshot



BUY TURMERIC DEC @ 14100 SL 13800 TGT 14400-14600. NCDEX

Spread

URMERIC APR-DEC

876.00

Observations

Turmeric trading range for the day is 14016-14660.

Turmeric gains on low level buying after some pressure seen due to lower demand amid a rise in arrivals.

The expected acreage for the upcoming season is estimated to be 30-35% higher than last year.

Recent weather conditions, which include dry weather followed by light rains, are benefiting crop growth.

In Nizamabad, a major spot market, the price ended at 14147.2 Rupees gained by 0.37 percent.

Trading Levels

Commodity	Expiry	Close	R2	R1	PP	S 1	S2
TURMERIC	20-Dec-24	14,352.00	14660.00	14506.00	14338.00	14184.00	14016.00
TURMERIC	17-Apr-25	15,228.00	15562.00	15394.00	15222.00	15054.00	14882.00

Disclaimer: http://bit.ly/2ziDavw

Page No. 5

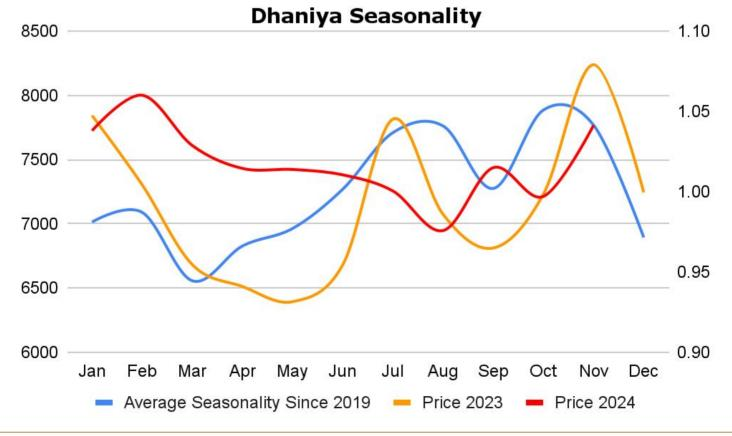













Disclaimer: http://bit.ly/2ziDavw

Page No. 6



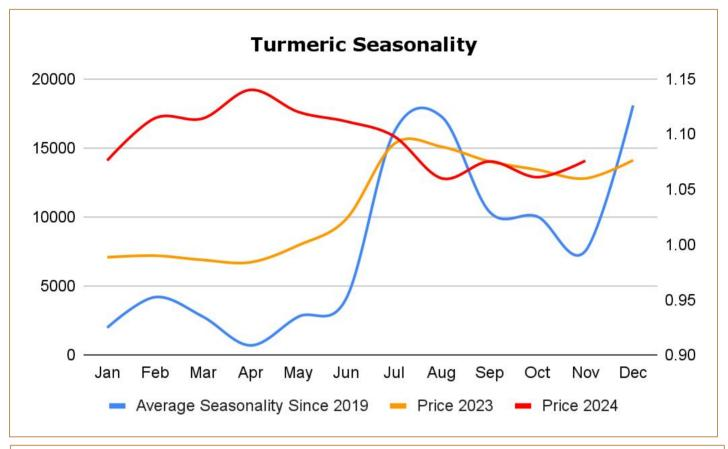


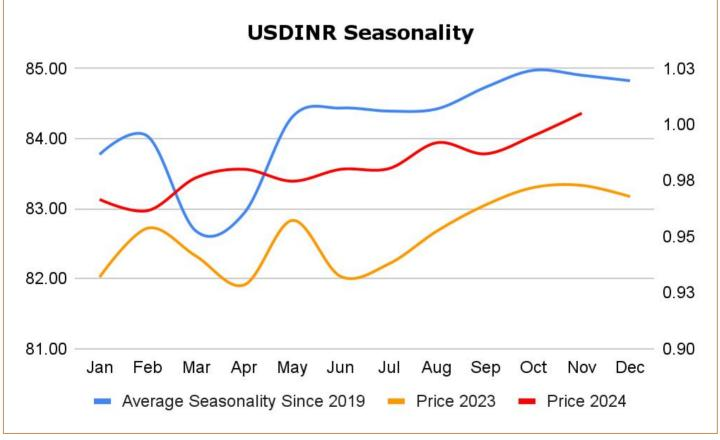












Disclaimer: http://bit.ly/2ziDavw















This Report is prepared and distributed by Kedia Stocks & Commodities Research Pvt Ltd. Our SEBI REGISTRATION NUMBER - INH000006156. for information purposes only. The recommendations, if any, made herein are expressions of views and/or opinions and should not be deemed or construed to be neither advice for the purpose of purchase or sale through KSCRPL nor any solicitation or offering of any investment /trading opportunity. These information/opinions/ views are not meant to serve as a professional investment guide for the readers. No action is solicited based upon the information provided herein. Recipients of this Report should rely on information/data arising out of their own investigations. Readers are advised to seek independent professional advice and arrive at an informed trading/investment decision before executing any trades or making any investments. This Report has been prepared on the basis of publicly available information, internally developed data and other sources believed by KSCRPL to be reliable. KSCRPL or its directors, employees, affiliates or representatives do not assume any responsibility for or warrant the accuracy, completeness, adequacy and reliability of such information/opinions/ views. While due care has been taken to ensure that the disclosures and opinions given are fair and reasonable, none of the directors, employees, affiliates or representatives of KSCRPL shall be liable for any direct, indirect, special, incidental, consequential, punitive or exemplary damages, including lost profits arising in any way whatsoever from the information/opinions/views contained in this Report. The possession, circulation and/or distribution of this Report may be restricted or regulated in certain jurisdictions by appropriate laws. No action has been or will be taken by KSCRPL in any jurisdiction (other than India), where any action for such purpose (s) is required. Accordingly, this Report shall not be possessed, circulated and/ or distributed in any such country or jurisdiction unless such action is in compliance with all applicable laws and regulations of such country or jurisdiction. KSCRPL requires such a recipient to inform himself about and to observe any restrictions at his own expense, without any liability to KSCRPL. Any dispute arising out of this Report shall be subject to the exclusive jurisdiction of the Courts in India.



KEDIA STOCKS & COMMODITIES RESEARCH PVT LTD

Mumbai, India

SEBI REGISTRATION NUMBER - INHO00006156

For more details, please contact: +91 93234 06035 / 96195 51022

Email: info@kediaadvisory.com